# **PW2 SERIES**

4 to 20 mA, 2-Wire Device



The PW2 Series 2-wire, 4 to 20 mA wet pressure transducers incorporate microprocessor profiled sensors for exceptional accuracy and reliability. Easy to use and designed to provide exceptional installation savings, the PW2 Series is ideal for measuring pressure across pumps, filters, heat exchangers, compressors, and other non-corrosive wet media applications

# Jumper selectable Dual sensor

The jumper-selectable output switch for normal (4 to 20 mA) or reverse (20 to 4 mA) operation provides application flexibility

Dual sensor design for improved overpressure tolerance... eliminates the requirement for a bypass valve assembly in most applications

# Rugged

Rugged, die-cast enclosure provides NEMA 4 sealing

# High stability

Jumper-controlled electronic surge dampening for high stability

## Selectable

Selectable differential units: psid or bard

## Zero calibration

Pushbutton zero calibration - no trim pots to adjust...maintain accuracy and reduce callbacks with automatic zero calibration

#### **APPLICATIONS**

- · Monitoring and controlling pump differential pressure
- · Chiller/boiler differential pressure drop
- CW/HW system differential pressure

#### **SPECIFICATIONS**

#### **GENERAL**

Input Power	Class 2; 12 to 24 Vdc, loop powered (polarity insensitive)
Maximum Current Draw	29 mA
Output	2-wire transmitter; user selectable 4 to 20 mA (clipped & capped)*
Surge Damping	Electronic; 5-second averaging
Zero Adjust	Pushbutton auto-zero terminals
Housing Material	White powder-coated aluminum

#### PRESSURE RANGES (SELECTABLE)

0 to 50 psi (0 to 3.45 barg)	0-5/10/25/50 psid (0-0.34/0.69/1.72/3.45 bard)
(Gauge)	(Differential)
0 to 100 psig (0 to 6.89 barg) (Gauge)	0-10/20/50/100 psid (Differential) (0-0.69/1.38/3.45/6.89 bard) (Differential)
0 to 250 psi (0 to 17.24 bar)	0-25/50/125/250 psid (Differential)
(Gauge)	(0-1.72/3.45/8.62/17.24 bard) (Differential)
SENSOR	

JENJOK	
Accuracy @ 25 °C**	Range A, B, C: ±1% F.S.; Range D: ±2% F.S.***
Media Compatibility	Media compatible with 17-4 PH stainless steel
Long Term Stability	±0.25% per year
Proof Pressure	Max. 2x F.S. range
Burst Pressure	Max. 5x F.S. range
Long Term Stability Proof Pressure	±0.25% per year Max. 2x F.S. range

Temperature Compensated Range	0 to 50 °C (32 to 122 °F); TC Zero $<\pm 1.5\%$ of product F.S. per sensor; TC Span $<\pm 1.5\%$ of product F.S. per sensor, (2 sensors per unit)
Media Temperature Limits	-20 to 85 °C (-4 to 185 °F); 0 to 90% RH non-condensing
Product Operating Environment	-10 to 55 °C (14 to 130 °F); 0 to 90% RH non-condensing
WARRANTY	
Limited Warranty	5 years

#### **AGENCY APPROVALS**



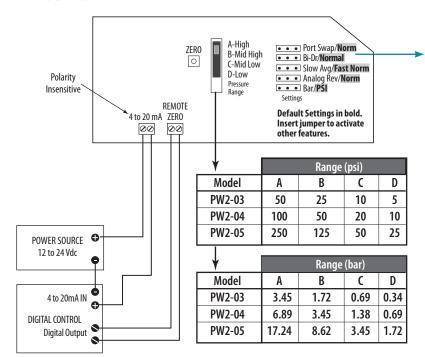
- \* Minimum input voltage: 250  $\Omega$  loop = 12 Vdc; 500  $\Omega$  loop = 17 Vdc
- \*\*Accuracy combines linearity, hysteresis, and repeatability.
- \*\*\*FS is defined as full span of selected range in bi-directional mode.

EMC Conformance - CE option: Low voltage directive 2014/35/EU; EMC directive 2014/30/EU. EMC Special Note: Connect this product to a DC distribution network or an AC/DC power adaptor with proper surge protection (EN 61000-6-1 specification requirements).

† The CE mark indicates RoHS2 compliance. Please refer to the CE Declaration of Conformity for additional details.

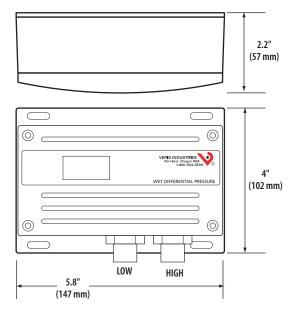


#### **WIRING DIAGRAM**



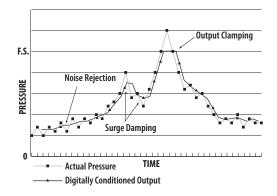
Bidirection	al Operation		
Input Conditions		Result	Outputs Read
HI PORT	LO PORT	DP	4-20mA
100 psi	0 psi	+100 psi	20mA
100 psi	50 psi	+50 psi	16mA
50 psi	50 psi	0 psi	12mA
50 psi	100 psi	-50 psi	8mA
0 psi	100 psi	-100 psi	4mA

### **DIMENSIONAL DRAWING**



# MICROPROCESSOR PROVIDES DIGITAL SIGNAL CONDITIONING

- Noise rejection reduces fluctuating readings due to noise or turbulence
- Surge damping prevents false



### **ORDERING INFORMATION**

